

Guide: Unit 2 Sieges



This unit introduces children to siege warfare and the effect of The British Civil Wars on civilians everywhere. The activities can be used flexibly as single lessons or to resource longer historical enquiries. A range of fiction and non-fiction text types could be used in literacy lessons.

National Curriculum Learning Objectives

- learn to construct informed responses that involve thoughtful selection and organisation of relevant historical information.
- understand how our knowledge of the past is constructed from a range of sources



Overview of Resources

Introduction

2

Teachers' Notes 'Sieges of the British Civil Wars'

2.1

Ten Siege Words Vocabulary list for children's books

Activities

2.2 Besiege a Garrison


Learn about siege warfare and plan an attack on Basing House

2.3 Siege Objects

Examine museum objects using 3D scans, primary sources, a fictional account and a specially commissioned film

2.4 What did Ordinary People Lose?

Discover the effect of civil war on small communities everywhere by examining real archive material




2.2
Besiege a Garrison





This PowerPoint slide pack introduces the sieges of the British Civil Wars. Children work in role as Oliver Cromwell to storm the royalist garrison at Basing House.

2.2a Plan of Attack




Children colour code the objects that will help them to undertake 5 key Siege Challenges.

2.2b
Map of Basing House



Children place classroom resources such as Lego or counters on the map of Basing House to represent their cannon, soldiers and earthworks.

2.2c
The storm of Basing House




With the kind permission of The Hampshire Cultural Trust, this illustration offers a visual representation of the events of the 14th October 1645. Children search for the key events in the illustration and find out if their attack is successful.

2.3 Siege Objects




PowerPoint slides introduce 3 museum objects that can be viewed in 3D as digital scans. Using these images and the resources below, children learn about the significance of these amazing artefacts. A specially commissioned film introduces the children to Mary and Thomas, the soldier billeted in her house. These characters demonstrate how the objects were used in everyday life under siege.

2.3a
STAR Object Observation Sheet




Children use the thinking routine 'See, Think, Ask, Research' to observe objects closely and find out more about them.

2.3b Ferrara Facts



Using this information text, children find 10 facts about the Ferrara Sword

2.3c and d Bellarmine jug sources




2.4 What did Ordinary People Lose?

These PowerPoint slides introduce children to real archive material. Meet John Chamberlaine and Elizabeth Groves and find out what soldiers took from them during the British Civil Wars.



2.4a Loss Account Page



This list of losses from a Warwickshire village offers children an accessible primary source.

Guided by the characters in the slides above, children find key words and phrases that help them to imagine the seventeenth century world. They find out which things were precious to people in the past and imagine the devastating effect of the war's intermingling of military and civilian life